# Sri KPR Industries Ltd.

### CMP: INR11.88

### Stock data

BSE code	514442
BSE ID	SRIKPRIND
Face value (INR)	10
No of shares (m)	5.7
Market cap (INRm)	67.2
3m avg. daily vol (No)	158
Free float (INRm)	32.7
Dividend yield FY13 (%)	5.9

S&P BSE Sensex	20683.5
JOL DOL DELISEX	20003.3

### Stock performance (%)

52-week H/L	INR18.5/6.2				
	1M	3M	12M		
Absolute (%)	13.1	92.2	-27.3		
Relative (%)	9.2	87.5	-38.4		

Sharehold	ing	pattern	(%)	
-----------	-----	---------	-----	--

Promoters	FIIs	DIIs	Others
51.38%	1.77%	0.15%	46.70%

### Relative stock movement



### **Company Overview**

BhagyaNagar Wood Plast Ltd. was established in 1988 and promoted by Mr N kishan Reddy. It was renamed as Sri KPR Industries Ltd. (SKPRIL) in 2011. SKPRIL is based out of Secunderabad, Andhra Pradesh, and manufactures PVC foam pipes and panels but it has not done any manufacturing in last two years. The company had approved amalgamation of the company with Sri Venkateswara pipes Ltd. in 2011 as per information given by the Company. Sri KPR Infra & Projects Ltd is a 100% subsidiary of SKPRIL.

The

Varhad

Group

## Q2FY14 performance

- Net revenue increased by 119.5% from INR90.7m in Q1FY14 to INR199.2m in Q2FY14. Net sales from Civil Contracts for Government segment is INR101.6m in Q2FY14 and Wind Power segment is INR68.4m in Q2FY14.
- Raw material cost increased by 366.6% from INR24.1m in Q1FY14 to INR112.4m in Q2FY14. Staff cost increased by 34.5% QoQ to INR5.5m in Q2FY14.
- Operating profit increased by 115.1% QoQ to INR42.2m in Q2FY14. Interest expense increased by 83.5% QoQ to INR10.8m in Q2FY14.
- PAT increased by 131.1% QoQ from INR7.8m in Q1FY14 to INR18.1m in Q2FY14.
- Total borrowings increased by INR86.1m from Q4FY13 to INR302.4m in Q2FY14.
  Trade payable increased by INR74.8m from Q4FY13 to INR214.0m in Q2FY14.
- Fixed assets along with Capital work in progress increased by INR179.1m from FY13 to INR493.9m in Q2FY14. Inventories increased by INR130.8m to INR253.4m in Q2FY14.
- Major outcomes of 25th Annual General Meeting held on September 30, 2013 are approval for dividend of 7%, reappointment of Mr P Jagadeshwar Reddy Podduturu as Director, reappointment of statutory auditors, appointment of Mr Vineel Reddy Nalla and Mrs Vinitha Nalla as Director and Mr Bhopal Reddy Aleti as whole time Director.

### Table 1: Q2FY14 snapshot

(INRm)	Q2FY14	Q1FY13	YoY %	Q1FY14	QoQ%	6mFY14	6mFY13	YoY %
Revenue	199.2	*	*	90.7	119.5	289.9	*	*
EBITDA	42.2	*	*	19.6	115.1	61.8	*	*
PAT (Adjusted)	18.1	*	*	7.8	131.1	25.9	*	*
PAT (Reported)	18.5	*	*	9.2	101.4	27.7	*	*
Ratio								

% of sales	Q2FY14	Q1FY13	YoY %	Q1FY14	QoQ%	6mFY14	6mFY13	YoY %
Raw Material	56.4	*	*	26.5	29.9	47.1	*	*
Staff Cost	2.8	*	*	4.5	-1.7	3.3	*	*
Other Expenditure	19.6	*	*	47.3	-27.7	28.3	*	*
EBITDA	21.2	*	*	21.6	-0.4	21.3	*	*
Tax Rate	31.5	*	*	21.2	10.2	28.7	*	*
NPM	9.1	*	*	8.6	0.5	8.9	*	*

Note: (\*) All the reported financials before FY14 are standalone values, hence not comparable with merged entity values, Source: Company, Varhad Research

Initiative of the BSE Investors' Protection Fund



November 2013

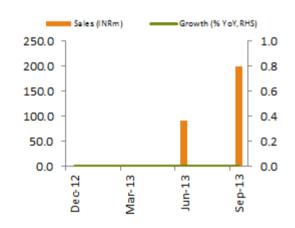
## Quarterly performance in charts and tables

### Table 2: Detailed consolidated Q2FY14 Overview

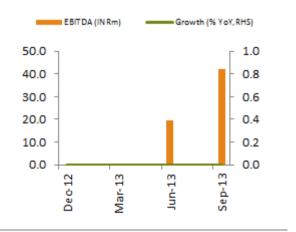
	Q2FY14	Q1FY13	YoY %	Q1FY14	QoQ%	6mFY14	6mFY13	YoY %
Revenue	199.2	*	*	90.7	119.5	289.9	*	*
Raw Material Cost	112.4	*	*	24.1	366.6	136.4	*	*
Staff Cost	5.5	*	*	4.1	34.5	9.6	*	*
Other Expenditure	39.1	*	*	43.0	-9.0	82.1	*	*
Total Cost	157.0	*	*	71.1	120.7	228.1	*	*
EBITDA	42.2	*	*	19.6	115.1	61.8	*	*
Depreciation	4.9	*	*	5.4	-10.4	10.3	*	*
EBIT	37.3	*	*	14.2	163.3	51.5	*	*
Interest Expenses	10.8	*	*	5.9	83.5	16.7	*	*
Non-Operating Income	-0.1	*	*	1.7	-108.2	1.5	*	*
РВТ	26.4	*	*	9.9	165.6	36.3	*	*
Provision for Tax	8.3	*	*	2.1	293.4	10.4	*	*
PAT (Adjusted)	18.1	*	*	7.8	131.1	25.9	*	*
Extra Ordinary	0.4	*	*	1.4	-69.6	1.8	*	*
PAT (Reported)	18.5	*	*	9.2	101.4	27.7	*	*

Note: (\*) All the reported financials before FY14 are standalone values, hence not comparable with merged entity values, Source; Source; BSE, Varhad Research

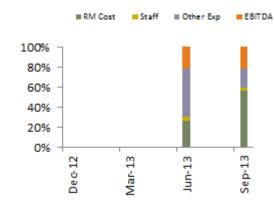
### Chart 1: Sales trend#



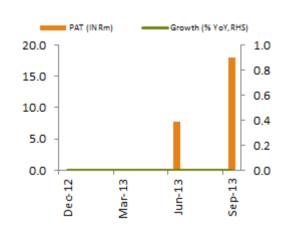
### Chart 2: EBITDA trend#



#### Chart 3: Margin trend#



#### Chart 4: PAT trend#



Note: (#) All the reported financials before FY14 are standalone values, hence not comparable with merged entity values, Source: Company, Varhad Research



## DISCLAIMER

Varhad Financial Consultancy Services Private Limited (Varhad FCS), an entity of The Varhad Group has taken utmost care to ensure accuracy and objectivity while writing this report based on publicly available information or from reliable sources. However, neither the accuracy nor completeness of information contained in this report is guaranteed. Opinions expressed herein are our current opinions as on the date of this report. Nothing in this report can be construed as either investment or any other advice or any solicitation, whatsoever. The subscriber/user assumes the entire risk of any use made of this report or data herein. Varhad FCS specifically states that it or any of its entities or employees do not have any financial liabilities whatsoever to the subscribers / users of this report. This report is for personal information only of the authorised recipient in India only. This report or part of it should not be reproduced or redistributed or communicated directly or indirectly in any form to any other person or published or copied for any purpose.

## **PUBLISHED BY**

Varhad Financial Consultancy Services Private Limited (VFCS) is the research and financial consultancy services entity of The Varhad Group. We have one of the best in-house research team, which has sound understanding of SMEs through clients across India. We provide project specific, company specific and sector specific consultancy services. We help companies expand businesses through network expansion. We also help in balance sheet strengthening and improvement in both credit and business profile of the company.

**Head Office**: Ground Floor, E07/01, Sector 1, Vashi, Navi Mumbai 400703|Tel: +91-22-64646425 |www.varhadcapital.com| **Regional Offices**: B111, Parmar Chambers, Sadhu Vasvani Chowk, Pune 411001

